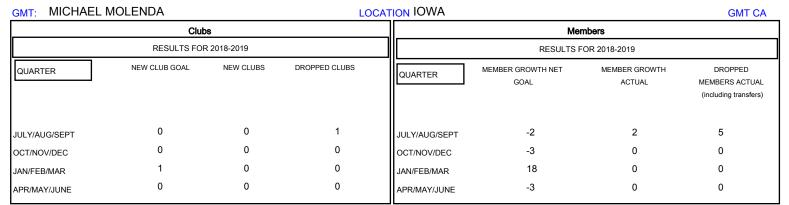
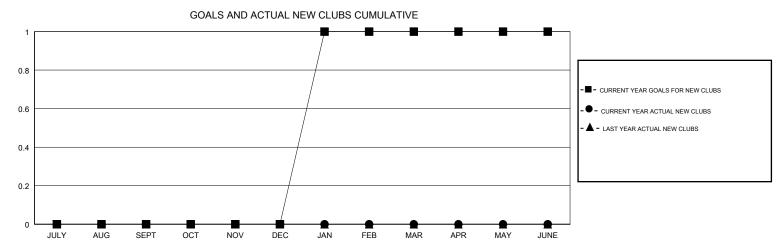


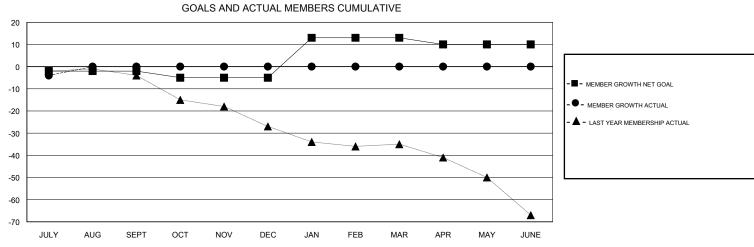
MONTHLY MEMBERSHIP PROGRESS REPORT

District 9 NC

Results as of: 07/31/2018







| DROPPED CLUBS: 1 DROPPED MEMBERS | | 1 CLUBS OF 45 ADDED 1 OR MORE NEW MEMBERS | GENDER DISTRIBUTION MALE 882 (78.19%) FEMALE 246 (21.81%) Women Percentage Fiscal Year Goal: 23% | |
|-----------------------------------|---|--|---|------------|
| DECEASED | 1 | CLICK HERE FOR CUMULATIVE MEMBERSHIP DATA | TOTAL FAMILY UNIT MEMBERS 1 | 73 |
| CLUB CANCELLED (| 0 | | | 87 87 |
| OTHER 4 | 4 | | FAMILY MEMBERS PAYING HALF DUES | 07 |
| TOTAL 5 | 5 | | | |